# Energy harvesting half-duplex AF power splitting protocol relay network over rician channel in case of maximizing capacity

# Phu Tran Tin<sup>1</sup>, Minh Tran<sup>2</sup>, Tan N. Nguyen<sup>\*3</sup>, Tran Thanh Trang<sup>4</sup>

 <sup>1</sup>Faculty of Electronics Technology, Industrial University of Ho Chi Minh City, Ho Chi Minh City, Vietnam.
 <sup>2</sup>Optoelectronics Research Group, Faculty of Electrical and Electronics Engineering, Ton Duc Thang University, Ho Chi Minh City, Vietnam
 <sup>3</sup>Wireless Communications Research Group, Faculty of Electrical & Electronics Engineering, Ton Duc Thang University, Ho Chi Minh City, Vietnam
 <sup>4</sup>Faculty of Engineering and Technology, Van Hien University, 665-667-669 Dien Bien Phu, Ho Chi Minh City, Vietnam
 \*Corresponding author, e-mail: nguyennhattan@tdtu.edu.vn

#### Abstract

In this letter, we propose a novel power splitting protocol for energy harvesting half-duplex AF relaying communication systems. In our proposed system, the relay harvests energy from the source transmissions, by employing adaptive PS protocol, for powering the retransmissions to the destination. The proposed model system is investigated in cases maximize and non-maximize ergodic capacity. Firstly, we perform the analytical mathematical analysis for deriving the integral closed-form expression of the outage probability and the ergodic capacity. Then, the analytical analysis of the system performance can be convinced by Monte-Carlo simulation with helping Mat Lab software. Finally, the numerical analysis provides practical insights into the effect of various system parameters on the system performance of the proposed system. This paper can be considered as a recommendation for the energy harvesting communication network.

Keywords: ergodic capacity, half-duplex, outage probability, wireless energy harvesting (EH)

Copyright © 2019 Universitas Ahmad Dahlan. All rights reserved.

#### 1. Introduction

Energy harvesting relay network, which uses a radio frequency (RF) signal for wireless power transfer, has attracted much attention because of prolonging the lifetime of a wireless network. This solution based on the fact that RF signal can carry both energy and information simultaneously and replace or recharge batteries incurs a high cost and can be inconvenient or hazardous (e.g., in toxic environments), or highly undesirable (e.g., for sensors embedded in building structures or inside the human body). At the beginning, it has not been widely used in practice due to the high propagation loss of RF signals. The new techniques in a small cell, transmission using large-scale antenna arrays MIMO, millimeter-wave communications, and the advancements in low power electronics significantly reduce the propagation loss and achieve much higher efficiency energy consumption [1-5]. From that point of view, has a high potential to be widely implemented in the next-generation wireless communication systems. In the last decades, there are many works focused on the WPCNs solution. Such as some papers presented the process energy harvesting through the RF signals in cooperative wireless networks by a MIMO relay system the difference between the energy transfer and the information rates to provide the optimal source and relay precoding. In the literature of the others, the authors investigated multi-user and multi-hop systems for simultaneous information and power transfer with a dual-hop channel with an energy harvesting relay, the transmission strategy depends on the quality of the second link. In these previous papers, the authors only focused on the WPCNs by using only the Rayleigh fading channels or only Rician fading channel [6-12]. For this new model, the question of system performance is still open and is necessary to investigate, and this is the aim of our paper.

In this paper, the system performance analysis of the half-duplex energy harvesting relay network is proposed, analyzed and derived in details. In this analysis, we consider the

amplifier-and-forward at the helping relay and the time splitting (PS) protocol. All the transmission channels are the Rician environment with random distribution signal. Firstly, we perform the analytical mathematical analysis for deriving the integral closed-form expression of the outage probability and the ergodic capacity. Then, the analytical analysis of the system performance can be convinced by Monte-Carlo simulation with helping Mat Lab software. Finally, the numerical analysis provides practical insights into the effect of various system parameters on the system performance of the proposed system. The main contributions of the paper are summarized as follows:

- Propose the system model of the half-duplex energy harvesting relay network for the amplifier-and-forward the half-duplex energy harvesting relay network modes at the helping relay in the PS protocol.
- Derive the integral closed-form expressions of the outage probability and ergodic capacity of the proposed system in the maximize and non-maximize cases.
- The impact of the main system parameters on the system performance is investigated with the Monte Carlo simulation.

The rest of this paper is organized as follows. Section 2 describes the system model and the EH protocol that is used in this paper. Section 3 provides the detailed performance analysis of the system. The numerical results to validate the analysis are presented in section 4. Finally, conclusions are drawn in section 5.

## 2. System Model

In this section, we consider a half-duplex (HD) relaying network with one source, one destination and one relay as illustrated in Figure 1. Let denote the source is D, the relay is R, and the destination is D. In the proposed model in Figure 1, every node has only one antenna and operates in a half-duplex mode. Then we denote the channel gain between S node and the relay R as h, and between R node and D node as g. Here, both channels are assumed Rician fading channels. Throughout this analysis, the following assumptions are proposed:

- The source node cannot directly transfer energy and information to the destination node because of the weak transmission line. Then these processes are only performed by helping of an intermediate relay.
- The intermediate relay is an energy-constrained node. It first harvests energy from the S node and uses this harvested energy for transmitting the source information to the destination.
- It is assumed that the processing power required by the transmit/receive circuitry at the relay is negligible as compared to the power used for signal transmission from the relay to the destination.
- We have assumed perfect channel knowledge at the destination and assumed negligible overhead for pilot transmission, which is in line with the previous work in this research field [3].

Figure 2 illustrates the energy harvesting and information transmission processes in the proposed system. In which, T denotes the block time of all processes. Here, the S node transfers the energy and information to the R node in the first half-interval time T/2. In the first half-interval time T/2, the energy harvesting time is  $\rho T$  and the information transmission time is  $(1-\rho)T/2$ , which  $\rho$  is the power splitting factor and  $0<\rho<1$ . Finally, the R node transfers the information from the S node to the D node in the remaining half-interval time T/2 [13-19].

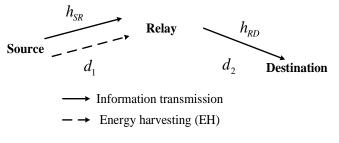


Figure 1. The proposed system model



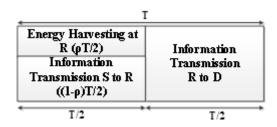


Figure 2. The energy harvesting and information processing in the proposed system

#### 3. System Performance Analysis

In this paper, we consider a relaying network system, where each terminal operates in half-duplex mode and has a single antenna. The two nodes S and D communicate with each other via the help of relay R over Rician fading channels. There is no direct path between S and D, the amplifier-and-forward modes is proposed in this model [19-26]. In the first interval time, the received signal at the relay can be formulated by the (1):

$$y_r = \frac{1}{\sqrt{d_1^{\chi}}} \sqrt{(1-\rho)} h_{sr} x_s + n_r$$
(1)

where:  $h_{sr}$  is the source to relay channel gain, d<sub>1</sub> is the source to relay distance,  $\chi$  is the path loss exponent,  $x_s$  is the transmitted signal at the source, n<sub>r</sub> is the additive white Gaussian noise (AWGN) with variance N<sub>0</sub>,  $0 < \rho < 1$  is power splitting ratio at the relay node,  $E\{|x_s|^2\} = P_s$ ,  $E\{\bullet\}$ : expectation operator, P<sub>s</sub> is average transmit power at the source. The harvested power at the relay can be obtained as:

$$P_{r} = \frac{E_{h}}{d_{1}^{\chi}(T/2)} = \frac{\eta \rho P_{s} |h_{sr}|^{2} (T/2)}{d_{1}^{\chi}(T/2)} = \frac{\eta \rho P_{s} |h_{sr}|^{2}}{d_{1}^{\chi}}$$
(2)

where  $0 < \eta \le 1$  is energy conversion efficiency. The received signal at the destination can be given by the following:

$$y_d = \frac{1}{\sqrt{d_2^{\chi}}} h_{rd} x_r + n_d \tag{3}$$

Here we denote  $E\{|x_r|^2\} = P_r$ , and  $h_{rd}$  is the relay to destination channel gain, d<sub>2</sub> is the source to relay distance, n<sub>d</sub> is the AWGN with variance N<sub>0</sub>. In the AF protocol, the transmitted and received signal at the relay has a relationship through the amplifying factor  $\mu$ , so  $\mu$  can be expressed as the (4):

$$\mu = \frac{x_r}{y_r} = \sqrt{\frac{P_r}{\frac{(1-\rho)P_s \left|h_{sr}\right|^2}{d_1^{\chi}} + N_0}}$$
(4)

by substituting (1), (4) into the (3), we have:

$$y_{d} = \frac{1}{\sqrt{d_{2}^{\chi}}} h_{rd} \mu \left[ \frac{1}{\sqrt{d_{1}^{\chi}}} \sqrt{(1-\rho)} h_{sr} x_{s} + n_{r} \right] + n_{d} = \frac{\sqrt{(1-\rho)}}{\sqrt{d_{2}^{\chi} d_{2}^{\chi}}} h_{rd} \mu h_{sr} x_{s} + \frac{1}{\sqrt{d_{2}^{\chi}}} h_{rd} \mu n_{r} + n_{d}$$
(5)

the end to end signal to noise ratio (SNR) can be calculated as:

$$\gamma_{e^{2e}} = \frac{\mathrm{E}\left\{\left|signal\right|^{2}\right\}}{\mathrm{E}\left\{\left|noise\right|^{2}\right\}} = \frac{\frac{(1-\rho)\mu^{2}\left|h_{sr}\right|^{2}\left|h_{rd}\right|^{2}P_{s}}{\frac{d_{1}^{2}d_{2}^{2}}{\frac{\mu^{2}\left|h_{rd}\right|^{2}N_{0}}{d_{2}^{2}} + N_{0}}}$$
(6)

Substituting (2) into (6), and after doing some algebra and using the fact that  $N_0 << P_r$ , so the end to end SNR can be obtained as:

$$\gamma_{e2e} = \frac{\eta \rho (1-\rho) \Psi |h_{ss}|^2 |h_{rd}|^2}{\eta \rho |h_{rd}|^2 d_1^{\chi} + (1-\rho) d_2^{\chi}}$$
(7)

here we denote  $\Psi = P_s / N_0$ . Finally, the ergodic capacity of S-D link can be calculated as the following:

$$C_{s,d} = \frac{1}{2}\log_2(1+\gamma_{e2e}) = \frac{1}{2}\log_2\left[1 + \frac{\eta\rho(1-\rho)\Psi|h_{sr}|^2|h_{rd}|^2}{\eta\rho|h_{rd}|^2d_1^{\chi} + (1-\rho)d_2^{\chi}}\right]$$
(8)

Remark

In this analysis, we will consider that  $h_{sr}$  and  $h_{rd}$  belong to Rician fading channel and they have a random distribution. Then the probability density function (PDF) of a random variable (RV)  $\varphi_i$  where i=1 and 2 can be formulated as in [13]. Where  $\omega_1 = |h_{sr}|^2$ ,  $\omega_2 = |h_{rd}|^2$ :

$$f_{\omega_{i}}(x) = a_{i} \sum_{l=0}^{\infty} \frac{(b_{i}K)^{l}}{(l!)^{2}} x^{l} e^{-b_{i}x}$$
(9)

where  $a_i = \frac{(K+1)e^{-\kappa}}{\lambda_i}, b_i = \frac{K+1}{\lambda_i}, \lambda_i$  is the mean value of RV  $\omega_i$  which i =1 and 2 respectively, and

 $\lambda_{1} = \frac{E\{|h_{sr}|^{2}\}}{d_{1}^{m}}, \lambda_{2} = \frac{E\{|h_{rd}|^{2}\}}{d_{2}^{m}}, \text{ K is the Rician K-factor defined as the ratio of the power of the line-of-sight (LOS) component to the scattered components and <math>I_{0}(\bullet)$  is the zero-th order modified Bessel function of the first kind. Finally, the cumulative density function(CDF) of RV  $\varphi_{i}$  where i=1 and 2 can be computed as in [13].

$$F_{\omega_{i}}(\varsigma) = \int_{0}^{\varsigma} f_{\varphi_{i}}(x) dx = 1 - \frac{a_{i}}{b_{i}} \sum_{l=0}^{\infty} \sum_{n=0}^{l} \frac{K^{l} b_{i}^{n}}{l! n!} \varsigma^{n} e^{-b_{i}\varsigma}$$
(10)

### 3.1. Maximize Capacity

In this case, it is necessary to obtain the maximum value of  $\rho$  for both outage probability  $\gamma_{e^{2e}}$  and ergodic capacity  $C_{s,d}$ . The following value of  $\rho$  maximizes the  $C_{s,d}$  S-D link can be formulated as the following:

$$\rho^* = \frac{1}{1 + |h_{rd}| \sqrt{\frac{\eta d_1^x}{d_2^x}}}$$
(11)

Proof: See the Appendix A

#### 3.2. Non-maximize

In the non-maximize case, we can formulate the ergodic capacity and the outage probability of the S-D link as the following:

$$C_{s,d} = \frac{1}{\ln 2} \int_{0}^{\infty} \frac{1 - F_{\gamma_{e2e}}(\gamma)}{1 + \gamma} d\gamma$$
(12)

$$F_{\gamma_{c2s}}(\gamma) = \Pr\left(\frac{\eta\rho(1-\rho)\Psi|h_{sr}|^2|h_{rd}|^2}{\eta\rho|h_{rd}|^2d_1^{\chi} + (1-\rho)d_2^{\chi}} < \gamma\right) = \Pr\left(\frac{\eta\rho(1-\rho)\Psi\omega_1\omega_2}{\eta\rho\omega_2d_1^{\chi} + (1-\rho)d_2^{\chi}} < \gamma\right)$$

$$= \Pr\left[\omega_1 < \frac{\gamma\left\{\eta\rho\omega_2d_1^{\chi} + (1-\rho)d_2^{\chi}\right\}}{\eta\rho(1-\rho)\Psi\omega_2}\right]$$
(13)

by the similar way as in the maximize case, we have:

$$F_{\gamma_{e_{2e}}}(\gamma) = 1 - \int_{0}^{\infty} \frac{a_{1}a_{2}}{b_{1}} \sum_{l=0}^{\infty} \sum_{n=0}^{l} \frac{K^{l}b_{1}^{n}}{l!n!} \left[ \frac{\gamma \left\{ \eta \rho \omega_{2}d_{1}^{\chi} + (1-\rho)d_{2}^{\chi} \right\}}{\eta \rho (1-\rho)\Psi \omega_{2}} \right]^{n}$$

$$\exp \left[ -\frac{b_{1}\gamma \left\{ \eta \rho \omega_{2}d_{1}^{\chi} + (1-\rho)d_{2}^{\chi} \right\}}{\eta \rho (1-\rho)\Psi \omega_{2}} \right] \times \sum_{l=0}^{\infty} \frac{(b_{2}K)^{l}}{(l!)^{2}} \omega_{2}^{l} e^{-b_{2}\omega_{2}} d\omega_{2}$$
(14)

$$F_{\gamma_{e2e}}(\gamma) = 1 - a_1 a_2 e^{\left(-\frac{b_1 \gamma d_1^{\chi}}{(1-\rho)\Psi}\right)} \int_0^{\infty} \sum_{l=0}^{\infty} \sum_{k=0}^{\infty} \sum_{n=0}^{l} \frac{K^{l+k} b_1^{n-1} b_2^k}{l! n! (k!)^2} \left[\frac{\gamma}{\Psi}\right]^n \left[\frac{d_1^{\chi}}{(1-\rho)} + \frac{d_2^{\chi}}{\eta \rho \omega_2}\right]^n \\ \times \exp\left[-\frac{b_1 \gamma d_2^{\chi}}{\eta \rho \Psi \omega_2}\right] \times \omega_2^k e^{-b_2 \omega_2} d\omega_2$$
(15)

$$F_{\gamma_{e2e}}(\gamma) = 1 - a_1 a_2 e^{\left(-\frac{b_1 \gamma d_1^{\chi}}{(1-\rho)\Psi}\right)} \sum_{l=0}^{\infty} \sum_{k=0}^{\infty} \sum_{n=0}^{l} \sum_{t=0}^{n} \frac{K^{l+k} b_1^{n-l} b_2^k}{l!(k!)^2 t!(n-t)!} \left[\frac{\gamma}{\Psi}\right]^n \left[\frac{d_1^{\chi}}{(1-\rho)}\right]^{n-t} \left(\frac{d_2^{\chi}}{\eta\rho}\right)^l$$

$$\times \int_{0}^{\infty} \omega_2^{k-t} \times e^{-\frac{b_1 \gamma d_2^{\chi}}{\eta\rho\Psi\omega_2}} \times e^{-b_2 \omega_2} d\omega_2$$
(16)

then the outage probability can be formulated as:

$$F_{\gamma_{c2c}}(\gamma) = 1 - 2a_{1}a_{2}e^{\left(-\frac{b_{1}\gamma d_{1}^{\chi}}{(1-\rho)\Psi}\right)} \sum_{l=0}^{\infty} \sum_{k=0}^{\infty} \sum_{n=0}^{l} \sum_{t=0}^{n} \frac{K^{l+k}b_{1}^{\frac{2n+k-t-1}{2}}b_{2}^{\frac{k+t-1}{2}}}{l!(k!)^{2}t!(n-t)!} \left[\frac{d_{1}^{\chi}}{(1-\rho)}\right]^{n-t} \times \left(\frac{d_{2}^{\chi}}{\eta\rho}\right)^{\frac{k+t+1}{2}} \times \left(\frac{\gamma}{\Psi}\right)^{\frac{2n+k-t+1}{2}} \times K_{k-t+1}\left(2\sqrt{\frac{b_{1}b_{2}\gamma d_{2}^{\chi}}{\eta\rho\Psi}}\right)$$
(17)

finally, by substituting (17) into (12), we also obtain  $C_{sd}$  for the S-D link.

### 4. Results and Discussion

In this section, some simulation results are presented to investigate the system performances of the proposed system model. Both in theoretical and Monte Carlo simulation results evaluate the system performance analysis. The curves in Figures 3 and 4 correspond to the outage probability and ergodic capacity versus P<sub>S</sub>/N<sub>0</sub>. In Figures 3 and 4 we set the main system parameters as d<sub>1</sub>=0.65, d<sub>2</sub>=0.85, K=3, η=0.8, R=0.5,  $\chi$  =3 and  $\lambda_1$ = $\lambda_2$ =0.5. In these figure, P<sub>S</sub>/N<sub>0</sub> varies from 0 to 25. The results show that the outage probability has a decrease when P<sub>S</sub>/N<sub>0</sub> increase from 0 to 25 as shown in Figure 3. In the same way, Figure 4 shows that

the ergodic capacity increases when  $P_S/N_0$  increase from 0 to 25. In both Figures 3 and 4, the analytical and simulation results agree very well with each other.

Figures 5 and 6 illustrate the effect of  $\eta$  on the outage probability and ergodic capacity. It was shown that in Figures 5 and 6 we set P<sub>S</sub>/N<sub>0</sub>.=15 dB, K=3,  $\rho$ =0.3, R=0.5,  $\chi$  =3 and  $\lambda_1=\lambda_2=0.5$ . The outage probability decreases while  $\eta$  increases from 0 to 1 as shown in Figure 5. In another way, the ergodic capacity has a considerable improvement when  $\eta$  increases from 0 to 1 as shown in Figure 6. For cases, the analytical analysis and the Monte Carlo simulation results are the same for all  $\eta$  values.

Moreover, the outage probability and ergodic capacity versus K is shown in Figures 7 and 8, respectively. Similarity, we set  $d_1=d_2=1$ ,  $P_S/N_0.=10$  dB,  $\eta=0.8$ ,  $\rho=0.3$ , R=0.5,  $\chi = 3$  and  $\lambda_1 = \lambda_2 = 0.5$ . From Figure 7 we see that the outage probability decreases while K varies from 1 to 4. In contrast, the ergodic capacity increase while K varies from 1 to 4 as shown in Figure 8. Furthermore, Figures 9 and 10 show the outage probability and ergodic capacity versus  $d_1=d_2$ . In the same way, outage probability increases and the ergodic capacity decreases while  $d_1=d_2$  varies from 0.5 to 1.5. In all figs, the simulation and analytical results totally agree with each other.

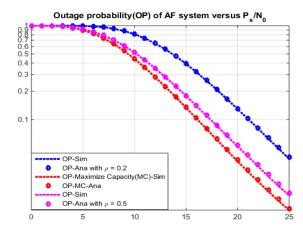


Figure 3. Outage probability versus PS/N0

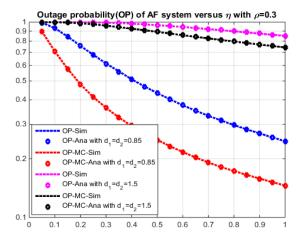


Figure 5. Outage probability versus n

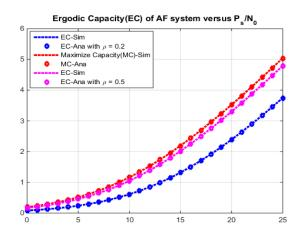


Figure 4. Ergodic capacity versus Ps/No

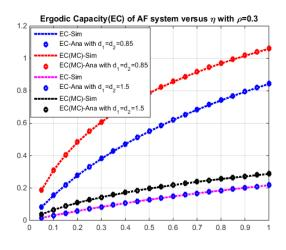
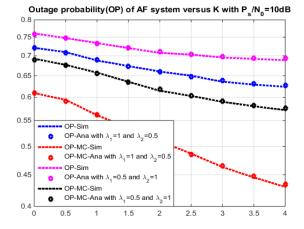


Figure 6. Ergodic capacity versus n





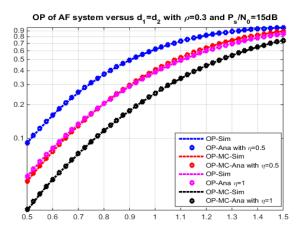


Figure 9. Outage probability versus d<sub>1</sub>=d<sub>2</sub>

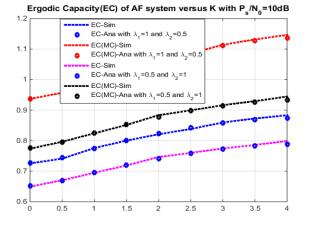


Figure 8. Ergodic capacity versus K

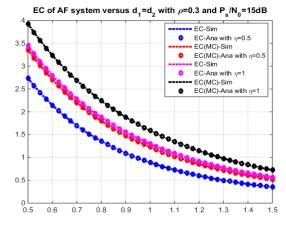


Figure 10. Ergodic capacity versus d<sub>1</sub>=d<sub>2</sub>

#### 4. Conclusion

This study proposes the EH half-duplex relaying network in maximize and non-maximize cases of ergodic capacity. In this model, we consider AF relaying, where the energy-constrained relay node harvests energy from the received RF signal from the source and then uses the energy to forward the source's information to the destination. Furthermore, the analytical expressions for the outage probability and ergodic capacity of the proposed model system are derived. By using the Monte Carlo simulation, the research results show that the analytical and simulation results are the same for all possible system parameters.

#### References

- Bi S, Ho CK, Zhang R. Wireless powered communication: Opportunities and challenges. *IEEE Communications Magazine*. 2015; 53(4): 117-125. doi:10.1109/mcom.2015.7081084
- [2] Niyato D, Kim DI, Maso M, Han Z. Wireless Powered Communication Networks: Research Directions and Technological Approaches. *IEEE Wireless Communications*. 2017; 24(6): 2-11.
- [3] Chen He, Chao Zhai, Yonghui Li, Branka Vucetic. Cooperative Strategies for Wireless-Powered Communications: An Overview. *IEEE Wireless Communications.* 2018; 25(4): 112-19.
- [4] Atallah R, Khabbaz M, Assi C. Energy harvesting in vehicular networks: A contemporary survey. *IEEE Wireless Communications*. 2016; 23(2): 70-77. doi:10.1109/mwc.2016.7462487.
- [5] Yu H, Lee H, Jeon H. What is 5G? Emerging 5G Mobile Services and Network Requirements. *Sustainability.* 2017; 9(10): 1848.
- [6] Sharma V, Karmakar P. A Novel Method of Opportunistic Wireless Energy Harvesting in Cognitive Radio Networks. 2015 7<sup>th</sup> International Conference on Computational Intelligence, Communication Systems and Networks. 2015.

- [7] AM Fouladgar, O Simeone. On the Transfer of Information and Energy in Multi-User Systems. *IEEE Communications Letters*. 2012; 16(11): 1733–1736.
- [8] Zhang R, Ho CK. MIMO Broadcasting for Simultaneous Wireless Information and Power Transfer. *IEEE Transactions on Wireless Communications*. 2013; 12(5): 1989-2001.
- [9] Park J, Clerckx B. Joint Wireless Information and Energy Transfer in a Two-User MIMO Interference Channel. IEEE Transactions on Wireless Communications. 2013; 12(8): 4210-4221.
- [10] Tutuncuoglu K, Yener A. Cooperative energy harvesting communications with relaying and energy sharing. 2013 IEEE Information Theory Workshop (ITW). 2013. doi:10.1109/itw.2013.6691280.
- [11] Nasir AA, Zhou X, Durrani S, Kennedy RA. Relaying Protocols for Wireless Energy Harvesting and Information Processing. *IEEE Transactions on Wireless Communications*. 2013; 12(7): 3622-3636. doi:10.1109/twc.2013.062413.122042.
- [12] E Biglieri, J Proakis, S Shamai. Fading channels: information-theoretic and communications aspects. *IEEE Transactions on Information Theory.* 1998; 44(6): 2619–2692.
- [13] Tan N Nguyen, THQ Minh, Phuong T Tran, Miroslav Voznak. Energy Harvesting over Rician Fading Channel: A Performance Analysis for Half-Duplex Bidirectional Sensor Networks under Hardware Impairments. Sensors. 2018; 18(6): 1-22.
- [14] Tan N Nguyen, THQ Minh, Phuong T Tran, Miroslav Voznak. Adaptive Energy Harvesting Relaying Protocol for Two-Way Half Duplex System Network over Rician Fading Channel. *Wireless Communications and Mobile Computing*, 2018: 1-10.
- [15] IS Gradshteyn, IM Ryzhik. Table of Integrals, Series, and Products. 8th Edition. 2014.
- [16] Tin Phu Tran, Tran Hoang Quang Minh, Tan N Nguyen, Miroslav Voznak. System Performance Analysis of Half-Duplex Relay Network over Rician Fading Channel. *TELKOMNIKA Telecommunication Computing Electronics and Control.* 2018; 16(1): 189-199.
- [17] Rashid Tarique, Sunil Kumar, Akshay Verma, Prateek Raj Gautam, Arvind Kumar. Pm-EEMRP: Postural Movement Based Energy Efficient Multi-hop Routing Protocol for Intra Wireless Body Sensor Network (Intra-WBSN). *TELKOMNIKA Telecommunication Computing Electronics and Control.* 2018; 16(1): 166-173.
- [18] AF Morabito. Power Synthesis of Mask-Constrained Shaped Beams Through Maximally-Sparse Planar Arrays. TELKOMNIKA Telecommunication Computing Electronics and Control. 2016; 14(4): 1217-1219.
- [19] AF Morabito, PG Nicolaci. Optimal synthesis of shaped beams through concentric ring isophoric sparse arrays. IEEE Antennas and Wireless Propagation Letters. 2017; 16: 979-982.
- [20] Chong, Edwin Kah Pin, and Stanislaw H. Zak. An Introduction to Optimization. Wiley. 2013.
- [21] Suraweera H, G Karagiannidis, P Smith. Performance Analysis of the Dual-hop Asymmetric Fading Channel. IEEE Transactions on Wireless Communications. 2009; 8(6): 2783-788.
- [22] Bhatnagar MR. On the Capacity of Decode-and-Forward Relaying over Rician Fading Channels. *IEEE Communications Letters*. 2013; 17(6): 1100-1103.
- [23] Goldsmith Andrea. Wireless Communications. Cambridge Univ. Press, 2009.
- [24] Duong Trung Q, Tran Trung Duy, Michail Matthaiou, Theodoros Tsiftsis, George K Karagiannidis. Cognitive Cooperative Networks in Dual-hop Asymmetric Fading Channels. 2013 IEEE Global Communications Conference (GLOBECOM), 12 2013. 2013.
- [25] Nguyen TN, TT Duy, GT Luu, PT Tran, M. Voznak. Energy Harvesting-based Spectrum Access with Incremental Cooperation, Relay Selection and Hardware Noises. *Radioengineering*. 2017; 26(1): 240-250.
- [26] Nguyen Tan N, Tran Hoang Quang Minh, Phuong T Tran, Miroslav Voznak, Tran Trung Duy, Thanh-Long Nguyen, Phu Tran Tin. Performance Enhancement for Energy Harvesting Based Two-way Relay Protocols in Wireless Ad-hoc Networks with Partial and Full Relay Selection Methods. Ad Hoc Networks 84. 2019; 84: 178-87.

### Appendix A

It is easy to observe that  $\frac{\partial^2 \gamma_{e2e}}{\partial \rho^2}$  is negative for  $0 < \rho < 1$ . Hence, we conclude that  $\gamma_{e2e}$ 

is a concave function of  $\rho$  for  $0 < \rho < 1$ . We can find the value of  $\rho$  which maximize SNR by differentiating the SNR concerning  $\rho$  and equate it to zero. After some algebra, we have the following possible solutions for  $\rho^*$ :  $\rho^*$ :

$$\rho^* = \frac{1}{1 + |h_{rd}| \sqrt{\frac{\eta d_1^{\chi}}{d_2^{\chi}}}} \qquad \text{Or} \qquad \rho^* = \frac{1}{1 - |h_{rd}| \sqrt{\frac{\eta d_1^{\chi}}{d_2^{\chi}}}}$$

With  $\rho^* = \frac{1}{1 - |h_{rd}| \sqrt{\frac{\eta d_1^{\chi}}{d_2^{\chi}}}}$  results in a value of  $\rho^* > 1$  or  $\rho^* < 0$ , therefore we choose  $\rho^* = \frac{1}{1 + |h_{rd}| \sqrt{\frac{\eta d_1^{\chi}}{d_2^{\chi}}}}$  as

the solution. Replace (12) into (7) we have the value of outage probability in the maximize case as the following:

$$\gamma_{e^{2e}}^{\max} = \frac{\eta \Psi |h_{sr}|^2 |h_{rd}|^2}{\left(1 + |h_{rd}| \sqrt{\frac{\eta d_1^{\chi}}{d_2^{\chi}}}\right)^2 d_2^{\chi}} = \frac{\eta \Psi \omega_1 \omega_2}{\left(1 + \sqrt{\frac{\omega_2 \eta d_1^{\chi}}{d_2^{\chi}}}\right)^2 d_2^{\chi}}$$
(A1)

Then ergodic capacity of the S-D link can be calculated as:

$$C_{s,d}^{\max} = \int_{0}^{\infty} f_{\gamma_{e2e}^{\max}}(\gamma) \log_2(1+\gamma) d\gamma = \frac{1}{\ln 2} \int_{0}^{\infty} \frac{1-F_{\gamma_{e2e}^{\max}}(\gamma)}{1+\gamma} d\gamma$$
(A2)

$$F_{\gamma_{rele}^{\text{max}}}(\gamma) = \Pr\left(\gamma_{e^{2}e}^{\text{max}} < \gamma\right) = \Pr\left[\frac{\eta\Psi\omega_{1}\omega_{2}}{\left(1 + \sqrt{\frac{\omega_{2}\eta d_{1}^{\chi}}{d_{2}^{\chi}}}\right)^{2}d_{2}^{\chi}} < \gamma\right]$$

$$= \Pr\left[\omega_{1} < \frac{\gamma\left(1 + \sqrt{\frac{\omega_{2}\eta d_{1}^{\chi}}{d_{2}^{\chi}}}\right)^{2}d_{2}^{\chi}}{\eta\Psi\omega_{2}}\right] = \int_{0}^{\infty}F_{\omega_{1}}\left[\frac{\gamma\left(1 + \sqrt{\frac{\omega_{2}\eta d_{1}^{\chi}}{d_{2}^{\chi}}}\right)^{2}d_{2}^{\chi}}{\eta\Psi\omega_{2}} | \omega_{2}\right]f_{\omega_{2}}(\omega_{2})d\omega_{2}$$
(A3)

where  $\gamma = 2^{2R} - 1$  is threshold and R is the source rate of the proposed system. From the (4),(5), we have:

$$F_{\gamma_{22e}^{mn}}(\gamma) = 1 - \int_{0}^{\infty} \frac{a_{l}a_{2}}{b_{1}} \sum_{l=0}^{\infty} \sum_{n=0}^{l} \frac{K^{l}b_{l}^{n}}{l!n!} \left[ \frac{\gamma \left( 1 + \sqrt{\frac{\omega_{2}\eta d_{1}^{\chi}}{d_{2}^{\chi}}} \right)^{2} d_{2}^{\chi}}{\eta \Psi \omega_{2}} \right]^{n} \exp \left[ - \frac{b_{l}\gamma \left( 1 + \sqrt{\frac{\omega_{2}\eta d_{1}^{\chi}}{d_{2}^{\chi}}} \right)^{2} d_{2}^{\chi}}{\eta \Psi \omega_{2}} \right]$$

$$\times \sum_{l=0}^{\infty} \frac{(b_{2}K)^{l}}{(l!)^{2}} \omega_{2}^{l} e^{-b_{2}\omega_{2}} d\omega_{2}$$

$$F_{\gamma_{22e}^{mn}}(\gamma) = 1 - \int_{0}^{\infty} \frac{a_{l}a_{2}}{b_{1}} \sum_{l=0}^{\infty} \sum_{k=0}^{\infty} \sum_{n=0}^{l} \frac{K^{l+k}b_{1}^{n}b_{2}^{k}}{l!n!(k!)^{2}} \left( \frac{\gamma d_{2}^{\chi}}{\eta \Psi \omega_{2}} \right)^{n} \left[ \left( 1 + \sqrt{\frac{\omega_{2}\eta d_{1}^{\chi}}{d_{2}^{\chi}}} \right)^{2} \right]^{n}$$

$$\times \exp \left[ - \frac{b_{l}\gamma \left( 1 + \sqrt{\frac{\omega_{2}\eta d_{1}^{\chi}}{d_{2}}} \right)^{2} d_{2}^{\chi}}{\eta \Psi \omega_{2}} \right] \times \omega_{2}^{k} e^{-b_{2}\omega_{2}} d\omega_{2}$$
(A4)

for this analysis, we use the following equations:

$$\exp\left[-\frac{b_{1}\gamma\left(1+\sqrt{\frac{\omega_{2}\eta d_{1}^{\chi}}{d_{2}^{\chi}}}\right)^{2}d_{2}^{\chi}}{\eta\Psi\omega_{2}}\right] = \exp\left[-\frac{b_{1}\gamma d_{2}^{\chi}}{\eta\Psi\omega_{2}}\right] \exp\left[-\frac{2b_{1}\gamma\sqrt{d_{1}^{\chi}d_{2}^{\chi}}}{\Psi\sqrt{\omega_{2}}\sqrt{\eta}}\right] \exp\left[-\frac{b_{1}\gamma d_{1}^{\chi}}{\Psi}\right]$$
(A6)

furthermore, we apply Taylor series for  $exp\left[-\frac{2b_1\gamma\sqrt{d_1^{\chi}d_2^{\chi}}}{\Psi\sqrt{\omega_2}\sqrt{\eta}}\right]$  as (A7):

$$\exp\left[-\frac{2b_{1}\gamma\sqrt{d_{1}^{\chi}d_{2}^{\chi}}}{\Psi\sqrt{\omega_{2}}\sqrt{\eta}}\right] = \sum_{m=0}^{\infty} \frac{\left(-\frac{2b_{1}\gamma\sqrt{d_{1}^{\chi}d_{2}^{\chi}}}{\Psi\sqrt{\omega_{2}}\sqrt{\eta}}\right)^{m}}{m!} = \sum_{m=0}^{\infty} \frac{(-1)^{m}\left(\frac{2b_{1}\gamma\sqrt{d_{1}^{\chi}d_{2}^{\chi}}}{\Psi\sqrt{\eta}}\right)^{m}}{m!} \omega_{2}^{-m/2}$$
(A7)

then we have:

$$\exp\left[-\frac{b_{1}\gamma\left(1+\sqrt{\frac{\omega_{2}\eta d_{1}^{\chi}}{d_{2}^{\chi}}}\right)^{2}d_{2}^{\chi}}{\eta\Psi\omega_{2}}\right] = \sum_{m=0}^{\infty}\frac{(-1)^{m}\left(\frac{2b_{1}\gamma\sqrt{d_{1}^{\chi}d_{2}^{\chi}}}{\Psi\sqrt{\eta}}\right)^{m}}{m!}\omega_{2}^{-m/2}\times\exp\left[-\frac{b_{1}\gamma d_{2}^{\chi}}{\eta\Psi\omega_{2}}\right]\times\exp\left[-\frac{b_{1}\gamma d_{1}^{\chi}}{\Psi}\right]$$
(A8)

Now by applying the equation  $(x+y)^n = \sum_{t=0}^n \binom{n}{t} x^{n-t} y^t$  to (A5), the outage probability can demonstrate as follow:

$$F_{\gamma_{rele}^{max}}(\gamma) = 1 - \int_{0}^{\infty} \frac{a_{1}a_{2}}{b_{1}} \sum_{l=0}^{\infty} \sum_{k=0}^{\infty} \sum_{m=0}^{\infty} \sum_{n=0}^{l} \sum_{l=0}^{2n} \frac{K^{l+k}b_{1}^{n}b_{2}^{k}(2n!)}{l!n!(k!)^{2}t!(2n-t)!} \left(\frac{\gamma d_{2}^{\chi}}{\eta \Psi \omega_{2}}\right)^{n} \left(\sqrt{\frac{\omega_{2}\eta d_{1}^{\chi}}{d_{2}^{\chi}}}\right)^{t}$$

$$\times \frac{(-1)^{m} \left(\frac{2b_{1}\gamma\sqrt{d_{1}^{\chi}d_{2}^{\chi}}}{\Psi\sqrt{\eta}}\right)^{m} \omega_{2}^{-m/2}}{m!} \times \exp\left[-\frac{b_{1}\gamma d_{2}^{\chi}}{\eta \Psi \omega_{2}}\right] \times \exp\left[-\frac{b_{1}\gamma d_{1}^{\chi}}{\Psi}\right] \times \omega_{2}^{k}e^{-b_{2}\omega_{2}}d\omega_{2}$$

$$F_{\gamma_{rele}^{max}}(\gamma) = 1 - a_{1}a_{2}e^{\left(-\frac{b_{1}\gamma d_{1}^{\chi}}{\Psi}\right)} \sum_{l=0}^{\infty} \sum_{k=0}^{\infty} \sum_{m=0}^{\infty} \sum_{n=0}^{l} \sum_{l=0}^{2n} \sum_{k=0}^{l} \sum_{m=0}^{2n} \sum_{n=0}^{l} \sum_{k=0}^{2n} \sum_{m=0}^{l} \sum_{n=0}^{2n} \sum_{k=0}^{l} \sum_{m=0}^{2n} \sum_{m=0}^{l} \sum_{m=0}^{l} \sum_{m=0}^{l} \sum_{m=0}^{2n} \sum_{m=0}^{l} \sum_{m=0}^{2n} \sum_{m=0}^{l} \sum_{m=0}^{2n} \sum_{m=0}^{l} \sum_{m=0}^{2n} \sum_{m=0}^{l} \sum_{m=0}^{2n} \sum_{m=0}^{l} \sum_{l$$

apply [3.471,9] of the table of integral [15], the (A10) can be reformulated as:

$$F_{\gamma_{r22r}^{max}}(\gamma) = 1 - 2a_{1}a_{2}e^{\left(-\frac{b_{\gamma}q_{1}^{\chi}}{\Psi}\right)} \sum_{l=0}^{\infty}\sum_{k=0}^{\infty}\sum_{m=0}^{\infty}\sum_{r=0}^{l}\sum_{t=0}^{2n}\frac{(-2)^{m}K^{l+k}b_{1}^{m+n-l}b_{2}^{k}(2n!)\gamma^{n+m}\left(d_{1}^{\chi}\right)^{\frac{m+t}{2}}\left(d_{2}^{\chi}\right)^{\frac{2n-t+m}{2}}}{l!n!(k!)^{2}t!(2n-t)!m!\Psi^{n+m}\eta^{\frac{2n-t+m}{2}}}$$

$$\left(\frac{b_{\gamma}q_{2}^{\chi}}{\eta\Psi b_{2}}\right)^{\frac{2k+t-2n-m+2}{4}} \times K_{\frac{2k+t-2n-m+2}{2}}\left(2\sqrt{\frac{b_{1}b_{2}\gamma d_{2}^{\chi}}{\eta\Psi}}\right)$$
(A11)

finally, the outage probability of the proposed system can be calculated as:

$$F_{\gamma_{r2e}^{max}}(\gamma) = 1 - 2a_{1}a_{2}e^{\left(-\frac{b_{1}\tau d_{1}^{\chi}}{\Psi}\right)} \sum_{l=0}^{\infty} \sum_{k=0}^{\infty} \sum_{m=0}^{\infty} \sum_{n=0}^{l} \sum_{t=0}^{2n} \frac{(-2)^{m}K^{l+k}b_{1}^{\frac{2n+3m+2k+t-2}{4}}b_{2}^{\frac{2k-t+2n+m-2}{4}}(2n!)(d_{1}^{\chi})^{\frac{m+t}{2}}}{l!n!(k!)^{2}t!(2n-t)!m!}$$

$$\times \left(\frac{d_{2}^{\chi}}{\eta}\right)^{\frac{2n-t+m+2k+2}{4}} \times \left(\frac{\gamma}{\Psi}\right)^{\frac{2n+3m+2k+t+2}{4}} \times K_{\frac{2k+t-2n-m+2}{2}}\left(2\sqrt{\frac{b_{1}b_{2}\gamma d_{2}^{\chi}}{\eta\Psi}}\right)$$
(A12)

in (A12)  $K_{\nu}(\bullet)$  is the modified Bessel function of the second kind and v<sup>th</sup> order by substituting (A12) into (A2) we will have the expression of the ergodic capacity of the S-D link  $C_{s,d}^{\max}$ . End of Proof.