Spectral opportunity selection based on the hybrid algorithm AHP-ELECTRE

Carlos Perdomo, Cesar Hernandez, Diego Giral

Technological Faculty, Universidad Distrital Francisco Jose de Caldas, Colombia

Article Info	ABSTRACT
Article history:	Due to an ever-growing demand for spectrum and the fast-paced development
Received Apr 14, 2020 Revised May 17, 2020 Accepted Jun 20, 2020	of wireless applications, technologies such as cognitive radio enable the efficient use of the spectrum. The objective of the present article is to design an algorithm capable of choosing the best channel for data transmission. It uses quantitative methods that can modify behavior by changing quality parameters in the channel. To achieve this task, a hybrid decision-making
Keywords:	algorithm is designed that combines analytical hierarchy process (AHP) algorithms and adjusts the weights of each channel parameter, using a priority
AHP Cognitive radio Decision-making ELECTRE Spectral opportunity	table. The Elimination Et Choix Tranduisant La Realité (ELECTRE) algorithm processes the information from each channel through a weight matrix and then delivers the most favorable result for the transmitted data. The results reveal that the hybrid AHP-ELECTRE algorithm has a suitable performance, which improves the throughput rate by 14% compared to similar alternatives.
	This is an open access article under the <u>CC BY-SA</u> license.

Corresponding Author:

Cesar Hernandez, Technological Faculty, Universidad Distrital Francisco José de Caldas, Street 68D Bis A Sur # 49F – 70, 111941, Bogotá D.C., Colombia. Email: cahernandezs@udistrital.edu.co

1. INTRODUCTION

The electromagnetic spectrum is a highly valuable public resource which is limited and operators often do not manage to cover all places in which information transmission is authorized, which could take place in large acres of woods or underground structures such as tunnels or bridges [1]. Cognitive radio is a response to this problem seeking to sense the spectrum and identify the availability of channels so these can be reused in another type of communication such as low-coverage internet or telephone services, without affecting main user activity [2, 3]. In order to make this possible, the spectrum must be permanently sensed and jumps between channels must be carried out while avoiding the interruption of primary user communications [4]. These jumps are achieved through a series of decision-making algorithms that measure different quality parameters of the channel such as bandwidth and power to subsequently choose the best path [5, 6]. These systems can make decisions based on programs that optimize operation parameters, with the goal of harnessing the available spectrum [7, 8].

The programs loaded onto cognitive radio devices are decision-making algorithms that analyze and extract data that can generate predictions, detect exceptions, isolate patterns and improve the results obtained as more data is given to the algorithms [9]. When a proper selection of channels is not in motion, communications suffer from high handoff rates which can significantly affect the quality of the service, leading to an increase in failure probability and signal delays. Furthermore, channel selection tends to be

BY SA

time-consuming given that a single spectrum sampling task can detect more than 400 channels [10]. Each measurement will determine its power, bandwidth, signal-to-noise ratio, among other variables to be processed. This tedious process does not guarantee that the best decision is actually made [11-13].

Therefore, decision-making algorithms are being used to deliver a response based on quantitative analysis [14]. A hybrid algorithm is proposed to make the best decision using quality of service parameters, where the weight matrix is created by an analytical hierarchy process (AHP) algorithm. The latter offers subjective assessments for each criterion that varies according to the priority matrix and the type of data. The channel matrix is created by the Elimination Et Choix Tranduisant La Realité (ELECTRE) algorithm in tandem with the weight matrix, which delivers convenient results on a short-term basis. The main contribution of this work consists in the development of a hybrid algorithm between AHP and ELECTRE algorithms, which enables a 14% improvement in the throughput rate compared to other algorithms such as AHP, MOORE or SAW.

The development detailed in this document involves three parts. Section 2 sets out the context and explains the methodology of decision-making algorithms. Section 3 discusses the development of the proposed algorithm, through an example based on previously gathered spectral occupancy data. Lastly, the results of the proposed algorithm are assessed and compared with other decision-making alternatives in section 4.

2. RESEARCH METHOD

2.1. Decision-making algorithms

The hierarchical analysis process is a tool used to model non-structured problems in different areas, such as politics, economic sciences, social sciences and management, to make decisions on multiple criteria [15]. This methodology is used to solve problems where there is a need to prioritize different options and subsequently make a most convenient choice. In this technique, the decisions may vary from simple personal or qualitative decisions to highly complex and quantitative decision-making scenarios [16].

The AHP technique helps analysts to organize the critical aspects of a problem in a tree-like hierarchical structure, thus reducing complex decisions to a series of comparisons that allow the hierarchization of the assessed criteria. Fuzzy set theory is similar to human reasoning regarding the use of approximate information and uncertainty to make decisions. It was designed specifically to mathematically represent uncertainty and vagueness and offer formal tools to tackle intrinsic inaccuracy problems [17].

In order to classify a set of decision-making alternatives based on different criteria, AHP comprises the following steps [18]:

- Define the assessment criteria for the decision objective and establish a hierarchical framework.
- Compare decision-making elements in pairs.
- Estimate the relative weights of decision-making elements.
- Rate the decision-making alternatives in terms of the aggregated weights of the decision-making elements.

2.2. ELECTRE

The ELECTRE (elimination et choice translating reality) method is an eliminatory and selective algorithm of multiple criteria [19]. This method facilitates the comparisons between alternative schemes through the use of a pondered sum technique. It also uses several mathematical functions to indicate the dominant degree of an alternative over the remaining options [20]. The procedure is based on a decision matrix and an overclassification relation is used in order to deliver an improvement matrix. An alternative overclassifies another alternative and makes it a part of the set of the most favorable alternatives when it is considered to be at least as good as the other ones, given the set of attributes. This requires that the concordance between both surpasses a certain index and the discordance does not exceed another index. Both indexes are established beforehand [21, 22].

For the implementation of the ELECTRE algorithm, the following steps were carried out [23]. Construction of the condordance matrix: Each index c(i, k) of this matrix of the alternatives Ai and Ak is obtained by adding the weights related to each criterion in which alternative i is better than alternative k as shown in (1) [23].

$$C(a,b) = \sum_{j|rj(a)>rj(b)}^{\infty} wj + 0.5 \sum_{j|rj(a)=rj(b)}^{\infty} wj$$
(1)

Normalization of the decision matrix: the decision-making matrix is normalized through in (2) [23].

$$vij = \frac{rij}{\sqrt{\sum_{i=1}^{m} (rij)^2 j}}, \forall j = 1, 2, ..., n$$
(2)

D 2817

Building the discordance matrix: the discordance index matrix is computed. Each index d(i, k) within this matrix is obtained among the alternatives Ai and Ak as a result of the highest difference between the criteria for which the alternative *i* is determined by the alternative *k*, and then that amount is divided by the difference in absolute value between the normalized and pondered indexes of the decision matrix from *i* and *k* [23], see in (3).

$$D(i,k) = \frac{\max(i,k)\,\overline{\nu}j\,(k) - \overline{\nu}j(i)}{\max\,\forall(i,k)|\overline{\nu}j\,(k) - \overline{\nu}j(i)|} \tag{3}$$

2.3. Adequation of samples

To obtain the most subjective information, a sample of 400 channels was chosen in different time instants where the status of the channel is measured. If a channel showed power values over -95 dBm then it is occupied and a 0 is entered in its corresponding position. Otherwise, the channel is available and a 1 is inputted. For instance, Table 1 shows 7 channels with several power sampling processes. The output of the previously described procedure corresponds to Table 2.

After this process is carried out for all 400 channels, a matrix of the same size as the original one is built, with binary values where rows represent time and columns represent channels. This stage represents the first channel fitlering task.

	Table 1. Sensed chamilers in dbin								
Channel 1	Channel 2	Channel 3	Channel 4	Channel 5	Channel 6	Channel 7			
-99,260002	-99,260002	-99,711998	-98,660004	-97,183998	-99,363998	-98,956001			
-99,288002	-99,288002	-95,435997	-94,064003	-97,400002	-93,431999	-95			
-100,440002	-100,440002	-97,643997	-97,916	-96,484001	-95,307999	-96,388			
-99,356003	-99,356003	-96,304001	-97,452003	-96,823997	-95,480003	-94,575996			
-94,384003	-94,384003	-100,720001	-97,912003	-83,195999	-78,972	-93,783997			
-98,260002	-98,260002	-97,075996	-96,823997	-97,199997	-99,143997	-94,171997			
-97,975998	-97,975998	-97,267998	-94,484001	-98,428001	-96,856003	-97,891998			

Table 1. Sensed channels in dBm

Table 2. Analyzed channels in binary form

Channel 1	Channel 2	Channel 3	Channel 4	Channel 5	Channel 6	Channel 7
1	1	1	1	1	1	1
1	1	1	0	1	0	1
1	1	1	1	1	1	1
1	1	1	1	1	1	0
0	0	1	1	0	0	0
1	1	1	1	1	1	0
1	1	1	0	1	1	1

2.4. Parameters for comparison

For the development of this work, the following quality of channel parameters were chosen:

– Bandwidth (BW)

Bandwidth refers to the interval of frequencies that a channel is able to support or process. To determine this parameter, an average value in which channels are available is computed and, since each channel has a bandwidth of 100 kHz, these can be added leading to a channel with higher capacity. Furthermore, it is possible to adjust the máximum size of the channel by altering the algorithm. However, it would mean that less channels would be derived and bandwidth would be wasted in text-based data that does not require significant bandwidth.

- Estimated time of availability (TED)

This parameter is obtained by adding consecutive records available over time and then averaging them.

Availability percentage (%Dis)

It is the average rate in which a channel is available over a certain period of time. To compute this parameter, a sample adequation is carried out that is represented by the following equation:

- Signal-to-noise ratio (SNR)

It is defined as the margin between the power of the transmitted signal and the power of the noise that corrupts it. Its formula is represented by in (4).

$$SNR = 10 \log_{10} \frac{Potencia Señal}{Potencia Ruido}$$
(4)

Spectral opportunity selection based on the hybrid algorithm AHP-ELECTRE (Carlos Perdomo)

3. PROPOSED HYBRID ALGORITHM

The proposed hybrid algorithm is designed to choose the channel that best suits the type of data that is transmitted. The decision-making process consists on three parts as shown in Figure 1. The first stage involves building the priority matrices. The priority table serves as a reference where the order of each criterion is determined. Afterwards, three matrices are built: starting from the vertical axis, the first criterion is compared with the others and the most appropriate value is assigned according to the table of existing values. After setting the priority matrices, the AHP algorithm processes the information and consistency is validated. The process output is a weight vector. The second stage consists on adjusting samples: the records previously obtained from channels are loaded and processed to determine the criteria to be analyzed. The first criterion is bandwidth (BW) which reduces the number of channels to be used since a large bandwidth represents the union of various channels. The result of this process is a smaller matrix and the other criteria are obtained to build the matrix. Finally, the channel selection process requires to enter the channel matrix and weight vector as inputs in the algorithm so it can process them and deliver a list of the top-ranked channels. The process is repeated three times by changing the type of data.

The importance of all elements should be compared under the same factor so that the relation between upper and lower levels can be established [24]. In the implementation of the proposed algorithm, the AHP algorithm is used in the weight calculation procedure. These values will affect the final decision of the channel depending on their importance as shown in Table 3, while still validating that the matrix is balanced enough to achieve better results [25]. In Table 4, the weight matrix is selected for the text data type.

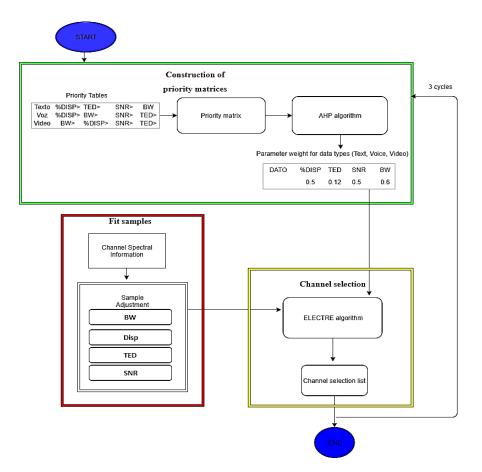
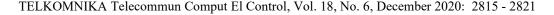


Figure 1. Proposed hybrid model

Table 3.	Classification values		Та	able 4.	Weig	ht matriy	ĸ
Numeric scale	Verbal scale		Texto	BW	TED	%Disp	SNR
1	Equally important	_	BW	1	9/1	7/3	5/3
3	Moderately important		TED	1/9	1	1/3	1/7
5	Significantly important		%Disp	3/7	3/1	1	3/7
7	Evident or strong importance		SNR	3/5	7/1	7/3	1
9	Extremely important	_					
2, 4, 6, 8	Intermediate levels						



3.1. Normalization

The purpose of normalization is to adjust the matrix values in a scale from 0 to 1 as seen in in (5).

$$ValNor(i,j) = \frac{A(i,j)}{\sum_{j=1}^{j} A(i,j)}$$
(5)

The result of the normalization process is shown in Table 5.

Table 5. Normalized weight matrix							
Texto	BW	TED	%Disp	SNR			
BW	0.4674	0.4500	0.3889	0.5147			
TED	0.0519	0.0500	0.0556	0.0441			
%Disp	0.2003	0.1500	0.1667	0.1324			
SNR	0.2804	0.3500	0.3889	0.3088			

3.2. Consistency validation

The first step in the consistency validation is to compute the consistency index shown in (6).

$$CI = \frac{\sum_{i=1}^{l} ValNor(i) - T}{T - 1}$$
(6)

where T is the matrix size. In (7) is used to calculate the random index.

$$RI = \frac{1.98 - (T-2)}{T} \tag{7}$$

In (8) is used to calculate the eigenvalue.

$$Vp = CI/RI \tag{8}$$

An eigenvalue below 0.1 means that there is considerable consistency. Otherwise, signifcant consistencies are shown [11, 25]. It is recommended to reconsider and modify the original values of the comparison matrix. The values obtained in the previous matrix can be found in Table 6. Repeating the same procedure with voice, video and text-type data leads to the results in Table 7. Afterwards, each parameter is passed on one by one to the ELECTRE algorithm. This algorithm takes the information from channels and weigths in order to select the best channel that meets the predefined conditions. This algorithm seeks to maximize the parameters BW, TED, %Disp and reduce the SNR parameter with in (9) and (10).

$$Vmin(i,j) = \frac{\max{(ri)-ri}}{\max{(ri)-\min{(ri)}}}$$
(9)

$$Vmax(i,j) = \frac{r_{i} - \min(r_{i})}{\max(r_{i}) - \min(r_{i})}$$
(10)

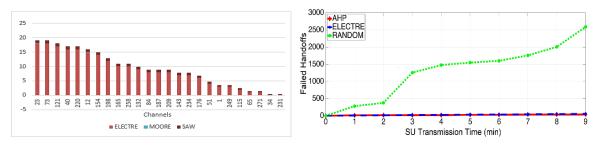
able 6. Wei	ights for te	xt data	Tabl	e 7. Priorit	y table o	btained
BW TED	%Disp	SNR		BW	TED	%Disp
0.050	4 0.1623	0.3320	Tex	ct 0.4552	0.0504	0.1623
			Voi	ce 0.6805	0.1032	0.1248
			Vid	eo 0.5207	0.0876	0 1 3 3 0

4. RESULTS AND ANALYSIS

4.1. Comparative results of the algorithms

Table 8 shows the results obtained by processing the channel matrix with the algorithms ELECTRE, MOORE and SAW for the text type data. Each value represents the channel chosen in each algorithm. Figure 2 presents the results of the ELECTRE, MOORE and SAW algorithms in the form of a chart where the values given to each signal can be detailed. In order to analyze the performance of the proposed hybrid algorithm, failed handoff as shown in Figure 3, bandwidth as shown in Figure 4 and throughput as shown in Figure 5 metrics are analyzed and compared with the AHP and random algorithms.

Tabl	Table 8. Channels selection							
Channels	ELECTRE	MOORE	SAW					
1	23	258	1					
2	73	220	143					
3	121	40	176					
4	40	23	154					
5	220	209	187					
6	12	121	209					
7	154	12	198					
8	198	198	132					
9	165	73	165					
10	258	165	220					



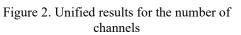


Figure 3. Failed handoffs

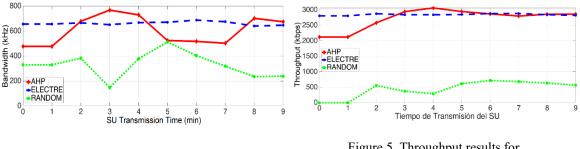


Figure 4. Bandwidth

Figure 5. Throughput results for the analyzed algorithms

The charts for failed handoffs, bandwidth and throughput show that the behavior of the proposed algorithm is stable over time. The detected alterations are significantly low in comparison to the alternatives. The throughput chart reveals that the average success rate is higher in each message in addition to a significantly low level of variation for this criterion. One of the most troubling issues in spectrum opportunity analysis is the handoff metric which pertains to intermittencies in communications. The proposed solution strongly reduces this variable as seen in the previous figures. Table 9 shows the results obtained in terms of the evaluation metrics for ELECTRE, AHP and RANDOM. The best averaged score of the metrics is shown by ELECTRE.

After analyzing the variations evidenced in previous charts, the following results are obtained:

- In the handoff chart, the random algorithm has a variation of 3800 ms while AHP has a variation of 200 ms and the proposed algorithm has a variation of 100 ms.
- The throughput chart shows that the random algorithm has a variation of 600 kbps while AHP has a variation of 27900 kbps and the proposed algorithm has a variation of 100 kbps.
- The bandwidth chart shows that the random has a variation of 300 kHz while AHP has a variation of 340 kHz and the proposed algorithm has a variation of 30 kHz.

ab	le 9. Evaluation r	netrics for t	he analy	zed algorith	n
	Metric	ELECTRE	AHP	RANDOM	
	Handoffs	94.6%	100%	2%	
	Bandwidth (kHz)	100%	92.1%	50%	
	Throughput (kbps)	99.7%	100%	19.2%	
	Score	98.1	97.3	23.7	

ithms Table

5. CONCLUSION

The proposed algorithm is proven to be a valid and effective method for channel selection. The results obtained for each data type (text, voice and video) are completely objective and based on the analysis of each quality parameter. The technique is also compared to commonly used options, revealing that the former delivers more significant results in terms of throuhgput, handoff and bandwidth, and thus increasing the reliability of the decisions made by the algorithm.

ACKNOWLEDGEMENTS

The researchers would like to acknowledge the support and funding received by this research project by the Center for Research and Scientific Development of Universidad Distrital Francisco José de Caldas.

REFERENCES

- C. Hernández, I. Páez, and D. Giral, "Modelo adaptativo multivariable de handoff espectral para incrementar el desempeño en redes móviles de radio cognitiva," *Bogotá: Editorial UD*, 2017.
- [2] C. Hernández, D. Giral, and F. Santa, "MCDM Spectrum Handover Models for Cognitive Wireless Networks," World Acad. Sci. Eng. Technol., vol. 9, no. 10, pp. 679-682, 2015.
- [3] C. Bernal and C. Hernández, "Modelo de decisión espectral para redes de radio cognitiva," *Primera Ed. Bogotá: Editorial UD*, 2019.
- [4] C. Hernández, L. F. Pedraza, and E. Rodriguez-Colina, "Fuzzy Feedback Algorithm for the Spectral Handoff in Cognitive Radio Networks," *Revista Facultad de Ingeniería*, vol. 81, pp. 47-62, 2016.
- [5] C. Hernández, H. Vasquez, and I. Páez, "Proactive Spectrum Handoff Model with Time Series Prediction," Int. J. Appl. Eng. Res., vol. 10, no. 21, pp. 42259-42264, 2015.
- [6] C. Hernández, I. Páez, and D. Giral, "Modelo AHP-VIKOR para handoff espectral en redes de radio cognitiva," *Tecnura*, vol. 19, no. 45, pp. 29-39, 2015.
- [7] F. De, C. De, L. A. Física, Y. Del, D. Carmen, and O. Calvo, "Universidad Politécnica De Madrid," 2016.
- [8] Y. Rizk, et al., "Decision Making in Multiagent Systems: A Survey," IEEE Trans. Cogn. Dev. Syst., vol. 10, no. 3, pp. 514-529, 2018.
- [9] Akmaludin, M. Badrul, L. Marlinda, S. Dalis, Sidik, and B. Santoso, "The Employee Promotion Base on Specification Job's Performance Using: MCDM, AHP, and ELECTRE Method," 2018 6th Int. Conf. Cyber IT Serv. Manag. CITSM 2018, pp. 1-5, 2019.
- [10] C. Hernández, et al., "Algoritmos para asignación de espectro en redes de radio cognitiva," Rev. Tecnura, vol. 20, no. 48, pp. 69-88, 2016.
- [11] Y. C. Chou, H. Y. Yen, C. C. Sun, and J. S. Hon, "Comparison of AHP and fuzzy AHP methods for human resources in science technology (HRST) performance index selection," *IEEE Int. Conf. Ind. Eng. Eng. Manag.*, pp. 792-796, 2014.
- [12] M. Tuberquia-David, *et al.*, "A multifractal wavelet model for the generation of long-range dependency traffic traces with adjustable parameters," *Expert Systems with Applications*, vol. 62, pp. 373-384, 2016.
- [13] C. Hernández and D. Giral, "Spectrum Mobility Analytical Tool for Cognitive Wireless Networks," Int. J. Appl. Eng. Res., vol. 10, no. 21, pp. 42265-42274, 2015.
- [14] H. Y. Shang and F. Su, "Evaluation for urban sustainable development based on AHP," 2009 Third International Symposium on Intelligent Information Technology Application Workshops, pp. 38-41, 2009.
- [15] J. Hou, C. Su, and W. Wang, "AHP methodology for partner selection in collaborative design," Proc. Int. Symp. Comput. Sci. Comput. Technol. ISCSCT 2008, vol. 2, pp. 674-677, 2008.
- [16] A. Taoufikallah, 'El método AHP," Máster en Organización Industrial y Gestión de Empresas Master of Industrial Organization & Business Administration, Escuela Tecnica Superior de Ingenieros de Sevilla Universidad de Sevilla, pp. 46-49, 1990.
- [17] Y. Chen, "Fuzzy AHP-based method for project risk assessment," Proc. 2010 7th Int. Conf. Fuzzy Syst. Knowl. Discov. FSKD 2010, vol. 3, no. Fskd, pp. 1249-1253, 2010.
- [18] N. Yaraghi, P. Tabesh, P. Guan, and J. Zhuang, "Comparison of AHP and Monte Carlo AHP under different levels of uncertainty," *IEEE Trans. Eng. Manag.*, vol. 62, no. 1, pp. 122-132, 2015.
- [19] Y. N. Wu, et al., "Construction project bid evaluation optimization model based on the method of ELECTRE- i," 2011 IEEE 18th Int. Conf. Ind. Eng. Eng. Manag. IE EM 2011, vol. Part 3, no. PART 3, pp. 1660-1663, 2011.
- [20] V. Boonjing and L. Boongasame, "Combinatorial portfolio selection with the ELECTRE III method: Case study of the Stock Exchange of Thailand (SET)," Proc. 2016 Fed. Conf. Comput. Sci. Inf. Syst. FedCSIS 2016, vol. 8, pp. 719-724, 2016.
- [21] A. Cabello Herce, "Métodos de decisión multicriterio y sus aplicaciones," Univ. la rioja, p. 45, 2017.
- [22] M. W. Mastalerz, "Electre method for choosing an e-learning platform," *Perspect. Technol. Methods MEMS Des. MEMSTECH'2010 - Proc. 6th Int. Conf.*, no. April, pp. 168-171, 2010.
- [23] J. R. Pallar, "Métodos de Decisión Multicriterioelectre y Topsis Aplicados a La Elección de UN Dispositivo Móvil," *Universidad de Sevilla*, 2015.
- [24] K. Cong, W. Shaojun, W. Yaoyao, G. Changlan, and L. Hong, "Application of AHP-FCA modeling in visual guided manipulator," 2017 2nd Int. Conf. Robot. Autom. Eng. ICRAE 2017, vol. 2017, pp. 121-125, 2018.
- [25] H. Deng and Z. Zhang, "GIS-based combination of fuzzy numbers and AHP method for selection of highway route: A case study from Anhui," 2010 Int. Conf. Mech. Autom. Control Eng. MACE2010, pp. 760-764, 2010.